

We put space to work.

Job \_\_\_\_\_

# Metro® C5 6 Series Heated Holding Cabinet

**Control:** 6 Series cabinets provide control of temperature for safe and hot food. Temperature is displayed on an "always-on" analog thermometer for continuous monitoring of the cabinet temperature, even when turned off or unplugged.

**Performance:** Rapid heat-up and recovery times are achieved with a thermostatically controlled ducted heating system.

Passive Humidity: An integral water pan system can be used to add humidity to the cabinet environment, improving food quality.

#### Available sizes & configurations:

- · Sizes: Full, 34, half, and under counter models
- · Doors: Choose from full-length or dutch-solid and clear insulated
- Pan slides: Universal to accommodate 12"x20" steam / GN pans and 18"x26" sheet pans, adjustable on 1.5" increments. Lip load to exclusively accommodate 18"x26" sheet pans on 1.5" fixed increments.
- · Pass-thru: On full and half height models.

**Reliability:** Reliability and durability are designed into C5 from the ground up. High-quality components and robust construction provide a long life of service and worry-free use.

**Top-Mounted Controls:** Ergonomic user-friendly controls are mounted at the top of the cabinet for easier access, better readability, to prevent damage, and to simplify cleaning.

**ENERGY STAR:** Full Height, 3/4 Height, and 1/2 Height Stainless Steel reach-in models with solid doors, and 1/2 Height Stainless Steel reach-in models with clear doors are ENERGY STAR rated.

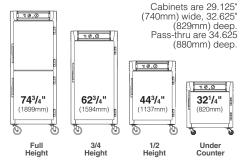













#### **6 Series Controller:**

- **Temperature:** The easy-to-use dial puts you in control of cabinet temperature.
- Reliable Readout: Measures and displays actual cabinet temperature even when the cabinet is off.
- Analog Thermometer: An "always-on" thermometer makes it ideal for transport applications.



All Metro Catalog Sheets are available on our website: www.metro.com

Metro Heated cabinets are for hot food holding applications only.



#### InterMetro Industries Corporation

Printed in U.S.A. Rev. 8/21
Information and specifications are subject to

102-197

change without notice. Please confirm at time of order.



## Metro® C5 6 Series **Heated Holding Cabinet**



### **Specifications**

Cabinet Material: Type 304 stainless steel; 20-gauge polished exterior; 22-gauge interior.

**Insulation:** Full perimeter, 2.5" thick, high-density fiberglass. R Value=9.9

Casters: Four casters with 5" donut neoprene wheel, double ball bearing swivel, ball bearing axle, nickel plated, two with brake. 3" rubber casters on Under Counter models.

**Doors:** Solid doors are fully insulated, double-panel construction. Clear doors are double-pane, tempered glass. Argon filled with Low-E coating. Self-closing, lift-off, with long-life nylon bearings. Field reversible.

Gaskets: High temperature, cabinet mounted, Santoprene gaskets.

Latches: Chrome plated, high-strength magnetic pull latch with

lever-action release.

Handles: Four built-in polymer handles.

Universal Wire Slides: 1/4" (6.4mm) diameter nickel-chrome wire adjustable on 1-1/2" (38mm) increments. Type 304, stainless steel vertical uprights.

**Lip Load Slides:** 1 ½" x ½" x.063" (38mm x 13mm x 1.6mm) extruded aluminum channel slides on stainless steel vertical uprights.

**Display and Controls:** Analog thermometer with independent thermostat control knob.

**Heat Generation System:** Thermostatically controlled closed loop feedback with tubular heating elements, ball bearing blower motor, and ducted air system.


Cord: 7 1/21 (229cm) cord with NEMA 5-20P plug on 120V 2000W models, NEMA 5-15P plug on 120V 1440W models, and NEMA 6-15P plug on 220-240V 1681-2000W models. Cord mounted on top (Full, 3 /4 heights or back (1/2 height, Under Counter) can be field reversed without re-wiring.

**Performance:** 90°F (32°C) to 200°F (93°C), temperature range.

Recommended Clearances for Enclosures: 1 1/2 (38mm)" clearance from cabinet walls on sides and back, and 6" (152mm) clearance on top. Minimum 1/2" (13mm) clearance above under counter units is required.











NEMA 5-20P













An "A" suffix indicates that accessories need to be factory assembled to the cabinet. Order accessories separately.

#### Options/Accessories:

- · Small Item Shelf (C5-SHELF-S)
- Universal Slide Pair, chrome (C5-USLIDEPR-C)
- Universal Slide Pair, stainless (C5-USLIDEPR-S)
- Flush Door Latch (C5-LATCHFLUSH)\*
- Key Locking Door Latch (C5-LATCHLOCK)\*
- Travel Latch/Hasp (C59-TRVL)\*
- Rear Push Handle (C5-HANDLE)
- Control Panel Cover (C5-COVER)
- 6" Stainless Steel Legs (C5-SSLEGS)
- 6" Casters (C5-6CASTER)
- 5" Rear Rigid Casters (C5-5RDGCSTR)
- Straight Plug, 20 Amp, 120V (C5-STRPLG-20)
- Straight Plug, 15 Amp, 120V (C5-STRPLG-15)
- Twist Lock Plug, 20 Amp, 120V (C5-RTWSTPLG)
- Twist Lock Plug, 15 Amp, 120V (C5-RTWSTPLG-15) • Factory Left Hand Hinging (DD3768)
- Factory Same-Side Pass-thru Door Hinging (C5-SAMESIDE)
- Stainless Steel Universal Slide Upgrades
  - Full Height (C5-USLIDE-9S)
  - 3/4 Height (C5-USLIDE-7S)
  - 1/2 Height (C5-USLIDE-5S)
  - Under Counter (C5-USLIDE-3S)

<sup>\*</sup>Please note: (1) door latch must be ordered for each door (i.e.- dutch doors require (2) door latches; pass-thru dutch doors require (4) door latches)

	Universal Wire Pan Capacity								Lip Load Pan Capacity
Cabinet Size	Slide Pairs		Sheet Pans	Steam Pans			Gastronorm 65mm Depth		Sheet Pans
	Provided	Max*	18"x26"	12"x20"x2.5"	12"x20"x4"	12"x20"x6"	2/1	1/1	18"x26"
Full Height Full Height Dutch	18 18	36 35	18 17	34 32	24 22	14 12	17 16	34 32	35 34
3/4 Height	14	28	13	26	16	12	13	26	27
1/2 Height	9	17	8	16	10	6	8	16	17
Under Counter	5	g	5	10	6	4	5	10	10

<sup>\*</sup>Maximum number of slide pairs @ 11/2" spacing. Additional slide pairs ordered separately.

an Ali Group Company

